



## KESSEBÖHMER

CLEVER STORAGE



The name Kesseböhmer stands for innovative solutions and a powerful blend of design, function and quality. Today the Kesseböhmer group is still owned and managed by the current generation of the founding family. Our core competence is in metal processing. We work with wire, flat band and tubing and our products are finished in our in-house electroplating and powder-coating facilities. Strong customer orientation has helped us to achieve and maintain our position as the leading supplier of functional fittings for kitchen units.



# We are a strong partner for your business.



We supply elegant, high quality solutions for brilliantly organised kitchen storage. Our solutions help end users to make best use of available space and to streamline work processes. These benefits are strong selling points for kitchens. In addition, kitchen manufacturers and kitchen fitters profit from the simplified assembly and easy adjustment of our pull-outs and otherfittings. Many of our products are assembled without tools using snap-on connections. It saves time and ensures that the end result meets the highest standards.

Kesseböhmer has a high level of vertical integration, with all production processes in-house. We also engineer and build key elements of our production machinery and tooling. This strategy cuts development time from a new idea to a quality product:



# Functions that delight. Designs that impress. Quality that sets standards.







### Contents



ARENA - Fine design perfectly crafted



Pantries - Perfect storage



Corner Cabinets - Easily loaded from the top



Base Cabinets - Good ideas fit in everywhere



MosaiQ - Countless possibilities with noble design



AGENTS - As special as you are



iMove - More storage, easy reachable



**CLIMBER** - Multifaced and decorative







Welcome to the silent kitchen. ARENA AntiSlip has many advantages. For instance, it provides a pleasant and peaceful kitchen environment. After all, everything it supports is absolutely skid-proof. No collisions, no pattering, no clanking. This AntiSlip coating is even completely invisible. It combines perfectly with SoftStopp, ensuring that cabinet doors close softly and silently. Cutting edge differential sliding rails provide for silently gliding pull outs at the same time.







# Believe what you see, as you will hear nothing!

#### CONVOY Lavido Pull-out pantry



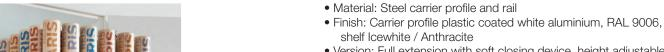












• Version: Full extension with soft closing device, height adjustable, infinitely shelf with own height adjustability

• Load capacity: 130 kg

• Internal carcase depth: Min. 500 mm • Side panel thickness: 16 or 19 mm



#### Ice White

Cabinet height (mm)	Cabinet width (mm)	Number of trays	Cat. No.	
1,900–2,000mm	500 mm	5	549.62.315	
1,900–2,000mm	600 mm	5	549.62.316	
Anthracite				
1,900–2,000	450 mm	5	549.63.494	
1,900–2,000	500 mm	5	549.63.314	
1,900–2,000	600 mm	5	549.63.486	



Set components complete with frame, extension runner with SoftStoppPro, top shelves with integrated runner and accessories.



#### eTouch®

Description	Cat. No.
eTouch convoy lavido with EU-DIN-plug	549.60.998



SCHWARZ SCHWARZER NATURAL NATURA NATURA







#### Dispensa 150 Pull-out pantry















- Material: Steel carrier profile and rail
- Finish: Carrier profile plastic coated white aluminium, RAL 9006, shelf Icewhite
- Version: Full extension with soft closing device, height adjustable, infinitely shelf with own height adjustability
- Load capacity: 130 kg
- Internal carcase depth: Min. 500 mm • Side panel thickness: 16 or 19 mm

Cabinet height (mm)	Cabinet width (mm)	Number of trays	Cat. No.
1600-2000mm	150 mm	5	546.27.310

#### Supplied with

Set components complete with runner, frame, front strips, front brackets and trays/baskets, incl. damping system SoftStopp Plus

#### **Set ARENA Style**



Colour: All components Silver, trays/gallery bright

chrome plated, buttom "ice White" Feature: With AntiSlip coating







#### Dispensa Swing pantry















• Finish: Frame Chrome plated/Icewhite

• Version: Centre mounted, full extension with soft closing device, height adjustable

• Load capacity: 70 kg

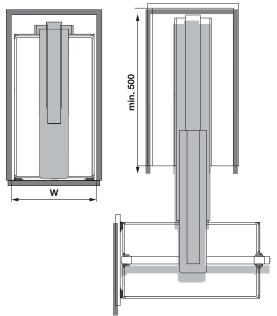
• Internal carcase depth: Min. 500 mm • Side panel thickness: 16 or 19 mm • Also suitable for use at end of a kitchen

Cabinet width	Dimension WxDxH	Number of trays	Cat. No.
400x2000mm	350 x 462 x 106	6	546.57.443

### Supplied with

Set components complete with runner, frame, front strips, front brackets and trays/baskets, incl. damping system Soft-Stop Plus

00 000		























• Finish: Frame Chrome plated/Icewhite

• Version: Centre mounted, full extension with soft closing device, height adjustable

• Load capacity: 100 kg

• Internal carcase depth: Min. 500 mm • Side panel thickness: 16 or 19 mm

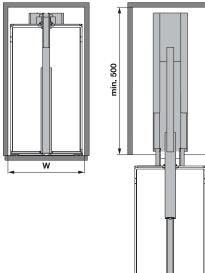


#### **Icewhite**

Cabinet width / height mm	Dim. of trays mm	Number of trays	Cat. No.
400x2000mm	350 x 462 x 106	6	546.59.533
Anthracite			
300/1900-2200mm	250 x 463 x 106	6	546.54.541
400/1800-2200mm	350 x 462 x 106	6	546.51.433
400/1800 2200mm	350 x 462 x 106	6	546.54.543

#### Supplied with

Set components complete with runner, frame, front strips, front brackets and trays/baskets, incl. damping system SoftStop









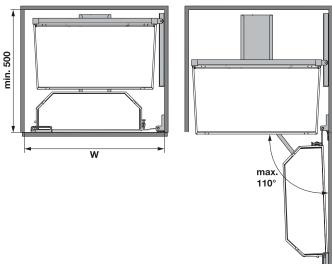
#### Tandem pantry











- Material: Steel
- Finish: Frame Chrome plated/Icewhite
- Version: Internal pull-out unit come automatically to the front, with soft closing device
- Load capacity:

Door rack 450/500mm cabinet: 20 kg, Door rack 600 mm cabinet: 25 kg,

Pull-out rack 450/500mm cabinet: Max. 50 kg, Pull-out rack 600 mm cabinet: Max. 60 kg
• Internal carcase depth: Min. 500 mm
• Side panel thickness: 16 or 19 mm

#### **Icewhite**

Number of trays	Cat. No.
6	545.94.612
6	545.94.552
6	545.93.431
6	545.93.433
6	545.93.435
	6 6 6

#### Supplied with

Set components complete with runner, pull-out frame, front brackets, trays/baskets and door shelf, incl. damping system SoftStop Plus







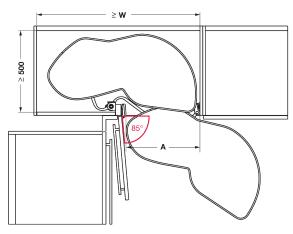
#### LeMans II Pull-out slide corner



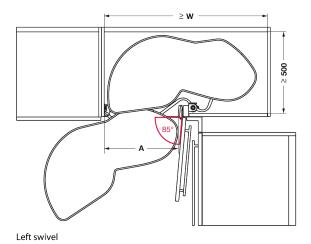




#### reddot design award



Right swivel



• Material: Steel

- Finish: Frame Chrome plated/Icewhite
- Version: Trays extend completely out of the unit, each tray slide independent

• Load capacity: 25 kg/shelf

Internal carcase depth: Min. 500 mmSide panel thickness: 16 or 19 mm

#### **Icewhite**

Internal cabinet height (mm)	Version	Number of trays	Cat. No.		
Inside cabinet width A = 411–418 mm/door width 450 mm, W = Min. 800 mm					
600–750	Right swivel	2	541.32.620		
Fix 1,250	nigrit swiver	4	541.32.632		
600-750	Left swivel	2	541.32.621		
Fix 1,250		4	541.32.633		
Anthracite					
Inside cabinet width A = 411–418 mm/door width 450 mm, W = Min. 800 mm					
600–750	Dight awiyal	2	541.29.480		
Fix 1,250	Right swivel	4	541.29.482		
600–750	Left swivel	2	541.29.481		
Fix 1,250	Leit Swivel	4	541.29.483		

#### Supplied with

Set components complete with mounting and drilling template, incl. self-closing damping system



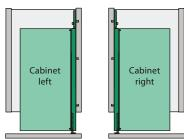




#### COMFORT II Base Pull - Out Unit









• Material: Steel

• Finish: Frame Chrome plated/Icewhite

• Version: Side mounted, full extension with perfect running characteristics and high lateral stability, with soft closing device

• Load capacity: 24 kg per set

Internal carcase depth: Min. 485 mm
Side panel thickness: 16 or 19 mm mn

#### Icewhite

Cabinet Width		Dimension WxDxH	Number of trays	Cat No.	
300	Right	228 x 470 x 75	2	545.53.762	
300	Left		2	545.53.763	
Anthracite					
300	Right	228 x 470 x 75	2	545.53.472	
300	Left		2	545.53.473	

#### Supplied with

Set components complete with full-extension frame, front brackets and trays/baskets, incl. damping system SoftStop

Comfort II accessories	Cat No.
Spice rack, silver / Spice boxes (set of 6), green / black lid	545.56.291





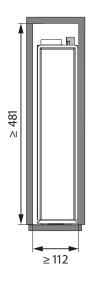


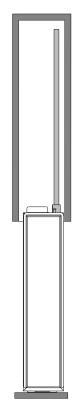












- Material: Steel
- Finish: Bright chrome plated / AnthraciteVersion: Bottom mounted guide allows maximum use of storage space, for inside cabinet widths froms 112 mm, with soft closing device
- Load capacity: 12 kg (6 kg per shelf) • Internal carcase depth: Min. 481 mm • Side panel thickness: 16 or 19 mm

Inside cabinet height mm	Version	Dimension WxDxH	Number of trays	Cat No.	
Inside cabinet width min. 112 mm/cabinet width 150 mm					
Min, 540	2-tier	465 x 104 x 37	2	545.61.028	
Min. 590	Tower rail	465 X 104 X 37	1	545.61.063	
Anthracite					
Inside cabinet wi	idth min. 112 mm/	cabinet width 150	mm		
Min, 540	2 trays		2	549.24.620	
Min. 590	590 Tower holder	465 x 104 x 37	1	549.24.633	
Min. 590	Baking Tray		1	549.24.643	







#### Cooking Agent







Cleaning Agent



- Material: Steel/plastic
- Finish: Silver powder coated/Icewhite
- Version: Bottom base mounted, full extension with soft closing mechanism
- Load capacity: 16 kg
- Internal carcase width: Min. 310 mm • Inside carcase depth: Min. 489 mm • Inside carcase height: Min. 597 mm

Dimension (WxDxH) mm	Cat No.
292 x 510 x 592	549.24.952

#### Supplied with

Set components complete with knife block, clip-on basket, chopstick holder, implement holder, bottle basket, plastic bins and full extension with integrated soft closing mechanism.

- Material: Steel/plastic
- Finish: Silver powder coated/Icewhite
- Version: Bottom base mounted, single extension with soft closing mechanism
- Load capacity: 12 kg
- Internal carcase width: Min. 289 mm
- Inside carcase depth: Min. 480 mmInside carcase height: Min. 480 mm

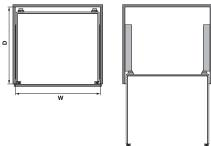
Dimension (WxDxH) mm	Cat No.
255 x 465 x 465	545.48.911



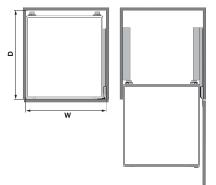












Material: Steel

• Finish: Runner galvanized, basket bright chrome plated, Icewhite

• Version: Bottom mounted conceal runner, full extension with SoftStopp

• Load capacity: 30 kg

• Internal carcase depth: Min. 500 or 510 mm

• Side panel thickness: 16 or 19 mm

#### Front pull-out

Cabinet width	Dimension WxDxH	Cat No.
Inside cabinet wi	idth min. 412–418 mm	
450	403 x 491 x 165	540.24.294
Inside cabinet wi		
500	453 x 491 x 165	540.24.295
Inside cabinet width min. 562–568 mm		
600	553 x 491 x 165	540.24.297

Packing: 1 set

#### Internal pull-out

Cabinet width	Dimension WxDxH	Cat No.
Inside cabinet wi	idth min. 412–418 mm	
450	377 x 488 x 125	540.27.294
Inside cabinet wi	idth min. 462–468 mm	
500	427 x 488 x 125	540.27.295
Inside cabinet width min. 562–568 mm		
600	527 x 488 x 125	540.27.297

Packing: 1 set

#### Supplied with

Set components complete with runner incl. damper, spacer and basket/tray







#### LINERO MosaiQ













• Version: Components can be

individually positioned

• Installation: Hook-in elements can be inserted into the wall profile

from above or hooked in from

below.

• Material: Aluminium

Finish: Stainless steel effect
 Installation: For screw fixing to the wall
 Supplied with: 2 End caps, 1 connector,

1 set of fixing material

Length mm	Cat No.
600	521.00.006
900	521.00.009
1200	521.00.012

Packing 1pc

• Material: Steel

• Colour: Titanium grey

• Installation: For hooking in from below

Dimension (WxDxH) mm	Cat No.
350 x 77 x 46	521.01.510

Packing 1pc

• Material: Steel

• Finish: Titanium grey coloured

• Installation: For hook in rail from below

• Suitable for: Foil rolls up to 330mm legth

Dimension (WxDxH) mm	Cat No.
350 x 110 x 300	521.01.511

Packing 1pc

• Material: Steel

• Colour: Titanium grey

• Installation: For hooking in from below


• Storage space: 350x107 mm

Dimension (WxDxH) mm	Cat No.
350 x 110 x 140	521.01.520

Packing 1pc













• Material: Steel

• Colour: Titanium grey

• Installation: For hooking in from below

• Storage space: 350x107 mm

Dimension (WxDxH) mm	Cat No.
350 x 110 x 300	521.01.522

Packing 1pc

• Material: Steel

• Finish: Titanium grey coloured

• Installation: For plug on rail from above

Dimension (WxDxH) mm	Cat No.
350 x 110 x 200	521.01.530

Packing 1pc

• Material: Steel/plastic

• Finish: Titanium grey coloured/black

• Installation: For hook in rail from below

Dimension (WxDxH) mm	Cat No.
1350 x 45 x 200	521.01.541

Packing 1pc

• Material: Steel/plastic

• Finish: Titanium grey coloured

• Installation: For hook in rail from below

Dimension (WxDxH) mm	Cat No.
350 x 77 x 46	521.01.571

Packing 1pc

• Material: Steel/plastic

• Finish: Titanium grey coloured


• Installation: For hook in rail from below

Dimension (WxDxH) mm	Cat No.
350 x 77 x 46	521.01.590

Packing 1pc













• Material: Steel

• Colour: Titanium grey

• Installation: For hooking in from below

• Storage space: 350x107 mm

Dimension (WxDxH) mm	Cat No.
350 x 110 x 300	521.01.522

Packing 1pc

• Material: Steel

• Finish: Titanium grey coloured

• Installation: For plug on rail from above

Dimension (WxDxH) mm	Cat No.
350 x 110 x 200	521.01.530

Packing 1pc

- Material: Steel/plastic
- Finish: Titanium grey coloured/black
- Installation: For hook in rail from below

Dimension (WxDxH) mm	Cat No.
1350 x 45 x 200	521.01.541

Packing 1pc

- Material: Steel/plastic
- Finish: Titanium grey coloured
- Installation: For hook in rail from below

Dimension (WxDxH) mm	Cat No.
350 x 77 x 46	521.01.571

Packing 1pc

- Material: Steel/plastic
- Finish: Titanium grey coloured
- Installation: For hook in rail from below

Dimension (WxDxH) mm	Cat No.
350 x 77 x 46	521.01.590

Packing 1pc





### iMove INTELLIGENT MOVEMENT

**DESIGN DELIVERS PRACTICAL BENEFITS** 

#### iMove Icewhite

Description	Dimension	Cat No.
iMove-set single tray icewhite	500 mm	504.68.612
iMove-set single tray icewhite	600 mm	504.68.613
iMove-set double tray icewhite	500 mm	504.68.622
iMove-set double tray icewhite	600 mm	504.68.623



### **CLIMBER Roller shutter**







- Version: With 2 glass shelves 8 mm, e-drive unit and 6 glass slats
  Area of application: For wall unit, with attached hanging brackets and a glass front of climber carcase

Dimension (W x D x H) mm	Glass colour	Cat. No.
900 x 373 x 780	white	561.56.718
	black	561.56.318



#### Supplied with

Set components complete with carcase with e-drive, glass shelves and glass slats

A kitchen is like a car: Its comfort is determined by its equipment.



Head Office and Design Center Levi Mariano Ave., Bgy. Ususan, Taguig City Tel.: +632 8-HAFELE (842-3353) Fax.: +632 571-3203 E-mail: info@hafele.com.ph